
Anatomy of a mosquito larva











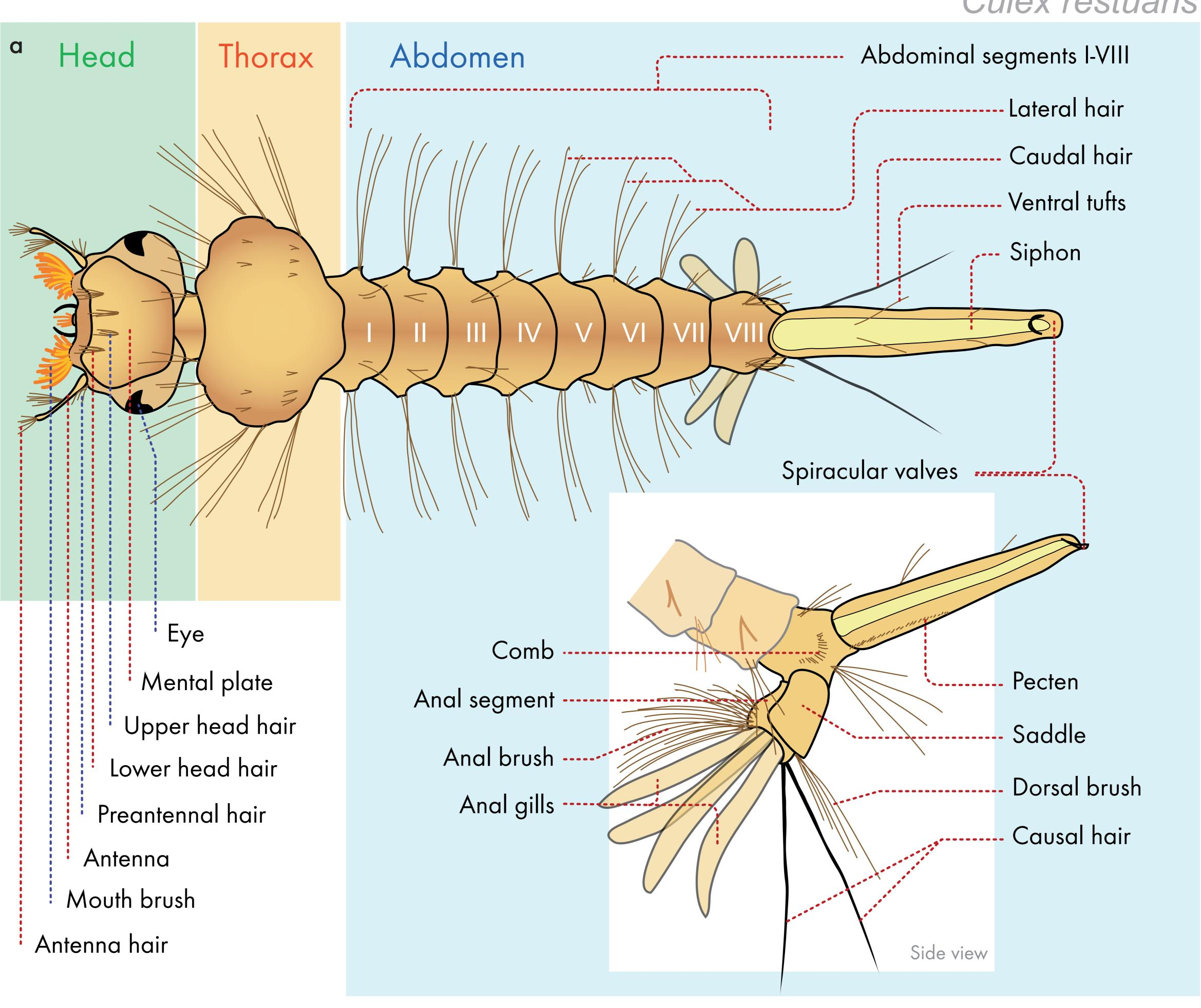








Culex restuans





Citation: Ries, C. & F. Schaffner, 2019. Anatomy of mosquito larva: Culex restuans THEOBALD, 1901. Poster for the 12th edition of the Science Festival from 7-10 November 2019. Luxembourg: Musée national d'histoire naturelle (MNHNL), Direction de la santé (MS), Département de l'environnement (MECDD).

Illustrations credit: a. https://commons.wikimedia.org | b. www.shutterstock.com For more information about mosquitoes in Luxembourg, see https://mosquitoes.lu Layout: Karin Scholtes, Luxembourg National Museum of Natural History (MNHNL).





